Skyward Family Access Overview

Skyward Teacher webpages will provide you with access to gradebook, report cards, calendar items, schedules, digital content and more! Skyward Family Access is a one stop shop with information and communication tools for all of your children in one place. Please understand that information and content available through Skyward Family Access

Quick Links


Navigation Menu
Home
Messages
Notifications
Upcoming Events and Calendar
Gradebook
Course Learning Center
Homework
Teacher Conferences
Skyward Help

Please understand that information and content available through Skyward Family Access varies and is dependent on the information and content added by individual teachers.

1. Access your Family Access Account at https://skyward.wcs.edu.

Note

The Skyward app mobile display now provides access to the message center and calendar.



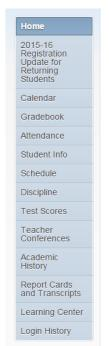
2. Enter your *username* and *password* and select *Sign In*.

Note

If you forgot your password, please see Skyward Family Access Accounts and Password Resets.

Navigation Menu

Use the navigation menu on the left side of the page to access different areas of Family Access.



Important Areas to Note

Home: Message Feed and Upcoming Events

Calendar: Messages and assignments recorded for a given day

Gradebook: Grades for assignments

Attendance: Absences or tardies recorded

Schedule: Classes and teachers (Teacher names are hyperlinked for easy access to send an email)

Discipline: 6-12 only

Test Scores: High Stakes Test Reports

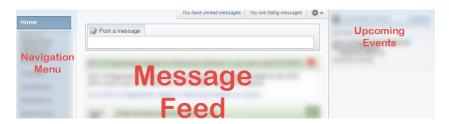
Teacher Conferences: Conference sign-ups (when activated by teacher)

Report Cards and Transcripts: Access your child's report card

Learning Center: Access digital content connected to classes (Parents of 6-12 only)

Home

1. You will see the **Home Screen** with key areas identified below.



2. If you have more than one student, select whether you want to see content for all students or one student.

Option 1: All Students

If there is more than one child in your family, you will notice the default setting shows all students. This view will show information on all students in your family.

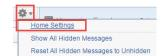


Option 2: One Student

To view one student at a time, select the *drop-down arrow* beside All Students and select the name of the student you would like to view.



3. If desired, personalize your home screen by selecting the **settings wheel** in the top, right side of the feed.



4. Select Home Settings.





Messages

Messages will appear in one or more of the following areas dependent on settings chosen by the teacher.

- Home screen message feed
- Skyward app in Message Center section
- Calendar
- Email account you have set up in Skyward Family Access Note

To reply to an email your child's teacher sent through Skyward, select **Reply** and change the <u>donotreply@wcs.edu</u> address to the teacher's email address.

Messages may be posted by teachers and administrators.

Messages may be posted for individual students or larger groups of students. For example, all students in the class, grade level or students involved in a sport or activity.

Types of Messages

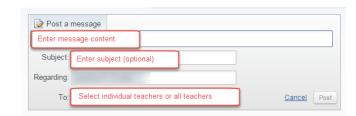
Gradebook Messages	Grade has been posted to Report Card	
Administrator/District Messages	Scheduled Summer Skyward Outages	₽
Teacher Messages*		4

^{*}Teacher messages provide hyperlinks to email the teacher and view class information. You may also reply to a teacher message by selecting *Reply* at the bottom of the message if the teacher has allowed this option.

Sending Messages to Teachers

Use the Post a Message section at the top of the message feed.

You may also see a reply link to messages posted by teachers.



Notifications

Notifications allow you to stay informed about attendance and grades.

1. To set up notifications, go to *My Account* in the top, right corner of the screen.

Note

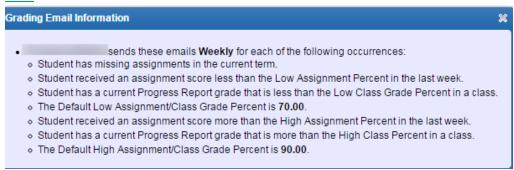
Only **one** parent or quardian can set up notifications for the family.



- Select attendance and/or grade notifications.
- 3. Enter *Low and/or High parameters* or *leave blank* for default ranges.



Note



Upcoming Events and Calendar

Stay informed about important dates by viewing the Upcoming Events section of your home screen.



Select *Calendar* from the navigation menu to open the full calendar view or select *Calendar* from the mobile app menu.

Included on the calendar

- District Events
- Assignments recorded in the Gradebook
- Handouts associated with recorded assignments (when added by the teacher)
- Messages from the teacher

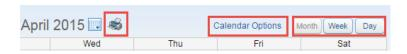


Note

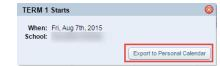
Items added to the Course Learning Center will not appear on this calendar. See the Course Learning Center Calendar for these items.

Viewing Options

- 1. Select view by Month, Week, or Day.
- 2. Select *Calendar Options* to personalize.



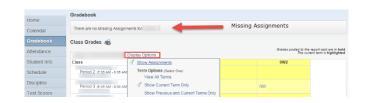
- 3. Select 🥌 to print.
- 4. Select individual calendar events to export to an .ics file and import into your personal calendar.



Gradebook

Skyward Gradebook allows access to your child's grades, assignments and progress reports. You will also have access to attachments associated with assignments if included by the teacher.

- 1. Select *Gradebook* from the navigation menu.
- 2. View missing assignments (if any) at the top.
- If desired, select *Display Options* to customize your screen.
- 4. Selct the arrow beside the class name to view individual assignments.



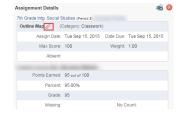




6. Teachers may choose to include assignment details and/or attachments. To view, select the assignment title.



7. On the Assignment Details screen, you may view grading and category details. If an attachment is included, you will see a paperclip that you may select to download.



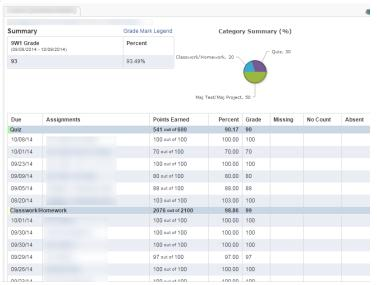
Grading Category Breakdown

 Select the *average* in the grading period you would like to view. The average will appear in the same row as the class title.



2. View the Category Summary graph and individual assignments.

Example:



Please note that if you are looking at the Category Summary prior to the end of the grading term, some category weights may be temporarily reallocated to other categories until a grade is recorded for that category.

Course Learning Center

Skyward Course Learning Center provides a space for digital content as well as discussion boards associated with a particular class. Content is accessible to **students** (grades 3-12) and **parents** (grades 6-12) through browser-based access of Skyward Family Access accounts.

- 1. Select *Learning Center* from the navigation menu.
- Select *Classes* to view an individual class if desired.
- 3. Utilize Sort by Date Posted if desired.



Social Studies: Vocabulary

osted On: Thu, Sep 10 7:00 AM

Complete vocabulary assignment for Chapter 1 on page 24 Due: 9/11/2015

Due: Thu, Sep 17 5:00 PM

Discussion Closes: Wed, Sep 16 5:00 PM

- 4. Select an individual post to view.
- 5. Content added by the teacher will appear. You may see attachments, discussion boards, and options for digital hand in.



It is very important that files are only handed in under the student account.

Homework

Please be in touch with your child's teacher to see where they plan to post Homework assignments.

Gradebook

Teachers may choose to enter both graded and ungraded homework assignments in the Gradebook. To view, select *Gradebook* from the Navigation Menu.

Message Center Posts

Teachers may choose to record homework assignments as posts that appear on your home screen message feed, calendar, and/or email accounts.

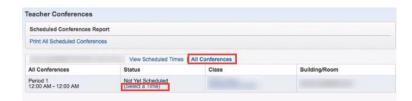
Course Learning Center

Teachers may choose to record homework assignments in the Course Learning Center. The CLC is visible to parents of students in grades 6-12.

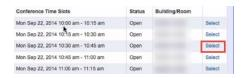
Teacher Conferences

Skyward makes it easy to sign up for conference times with your child's teacher(s).

- 1. Select *Teacher Conferences* from the navigation menu.
- 2. Select All Conferences.
- 3. Select the link for Select a Time.



4. View the available time slots and *Select* an open slot.



5. Confirm information is accurate and select Save.



Skyward Account Help

After selecting *Contact Us* you will see the option for Questions/Comments regarding *Registration Update* or *Family Access*.

